

Making Lives, Waking Hearts To serve the coming days

Welcome to St Andrew's Junior School 2023 P1 Orientation





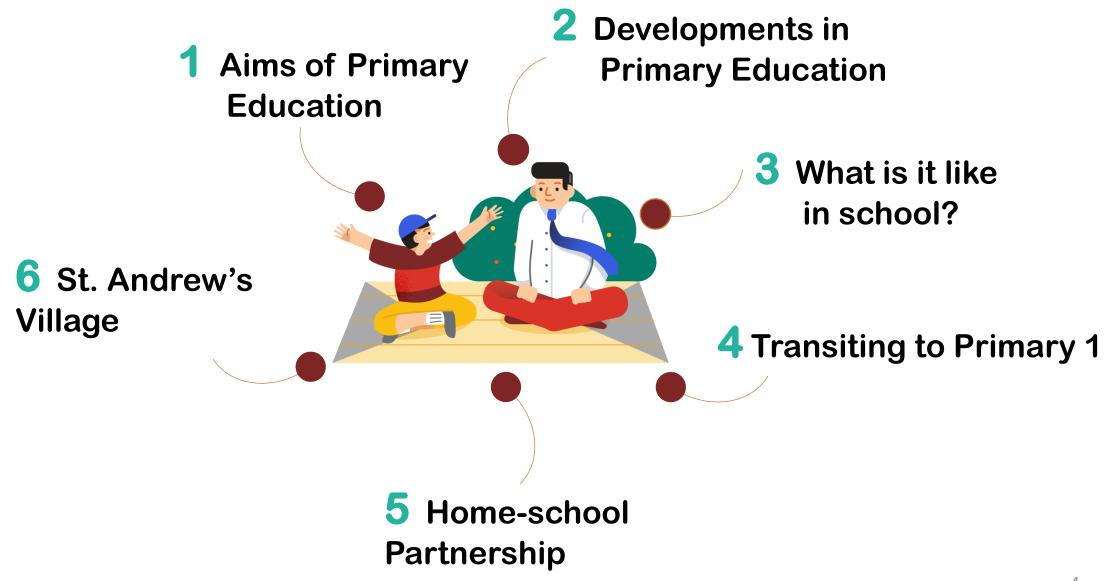
Principal Mrs Elsie Poey

Vice Principals

Mrs Karen Iviz Mdm Caroline Hew Mr Boey Weng Yue

PREPARING YOUR CHILD FOR PRIMARY 1





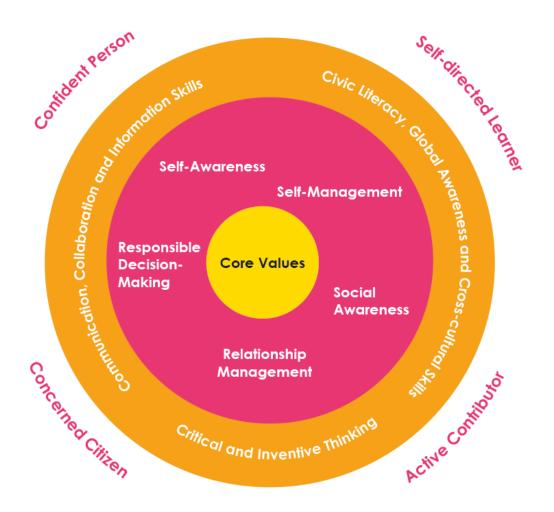
1. AIMS OF PRIMARY EDUCATION

- Lay a strong foundation
- Nurture well-rounded individuals and passionate lifelong learners
- Prepare the child for the future

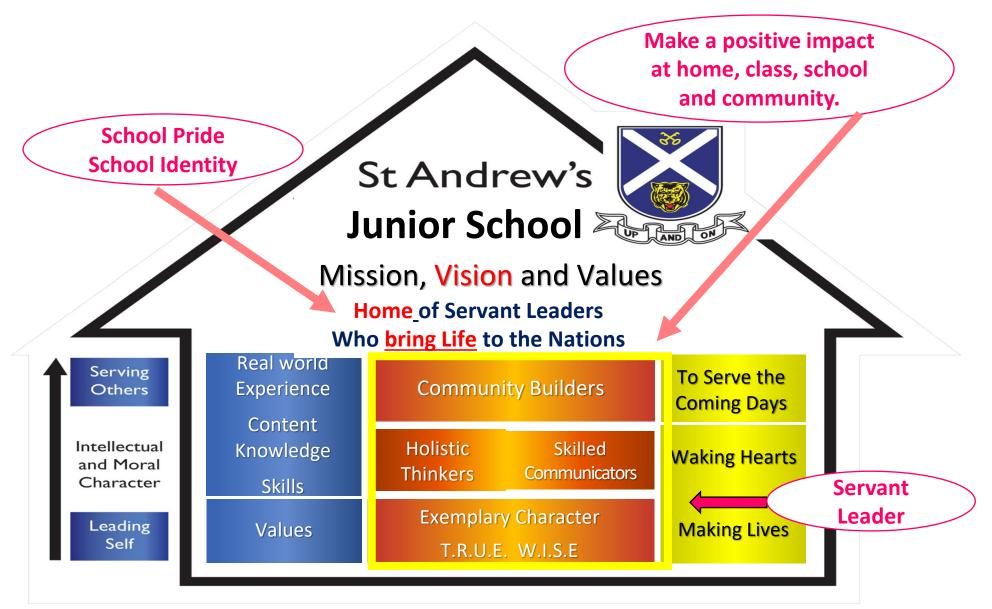


WE WANT OUR CHILDREN TO BE

- Confident
- Self-directed learners
- Active contributors
- Concerned citizens



St Andrew's Junior School Education Model



2. DEVELOPMENTS IN PRIMARY EDUCATION

1. Move away from over-emphasis on academic grades:

- Review of PSLE scoring
- Reduction of school-based assessments
- Full Subject-Based Banding (Full SBB)

2. Nurturing a well-rounded individual

- Outdoor Education
- Applied Learning Programmes
- Character and Citizenship Education
- Everyday Responsibilities

3. Opportunities for students with Special Educational Needs (SEN)

- Compulsory Education
- School-based Dyslexia Remediation Programme



Declaration of Special Educational Needs (supported by Psychological Assessment)

Psychological assessment

Psychological assessment is a process of testing that uses a combination of techniques to help arrive at some hypotheses about a person and their behavior, personality and capabilities.

Psychological testing is nearly always performed by a licensed psychologist.

Benefits of declaration

- Allow teachers to understand your child's strengths and weaknesses better.
- Teachers and Allied Educators can adopt possible strategies recommended and facilitate a smoother transition to P1 for your child

Please submit your child's psychological reports / OT reports / therapy reports to the General Office.

3. WHAT IS IT LIKE IN SCHOOL?



Strengthening efforts to nurture well-rounded individuals



Moving away from over-emphasis on grades

3. WHAT IS IT LIKE IN SCHOOL?

Holistic Assessment

- building greater confidence and nurturing a stronger intrinsic motivation to learn so as to develop your child's potential
- Use of appropriate assessment modes to provide useful information to support students' learning and holistic development
- No examinations and weighted assessments at P1 & P2 to ease your child into formal schooling. The criteria for the Edusave Merit Bursary and Good Progress Award has also been changed, to focus on <u>learning dispositions</u>, instead of academic results.
- support your child's learning progress by affirming their efforts and be proud of their learning progress and achievements.

EXEMPLARY CHARACTER

- Saints Protocol
- Morning Devotion & Assembly Prog
- Character Devt Prog
- VIA for P1 & 2 Home Helpers





| S | Stand and Greet | Self-discipline |
|---|-----------------------------------------------------------|-----------------|
| A | Attentive and Ready | |
| Ι | Involved in Learning (Show interest and initiative) | Wonder |
| Ν | Neat and Organised | Resilience |
| Τ | Think and Take notes | Wonder |
| S | Sum up Learning (Share and learn with others) | Excellence |

EXEMPLARY CHARACTER

Conduct

Value **Behaviour** Thanksgiving A Saint expresses gratitude through words when prompted. Resilience With encouragement, a Saint does not give up when working on a challenging task. Unity With guidance, a Saint interacts well with peers by using language of respect Empathy A Saint is able to state the feelings of others A Saint participates actively in learning activities/tasks. Wonder A Saint is honest and speaks the truth. He does not lie. Integrity Self Discipline With guidance, a Saint knows the school rules and follows them. A Saint is open to feedback for improvement. Hor **Excellence**

Who writing me to the hadions

COMMUNITY BUILDER

- Collaborate in teams
- Keeps others focussed. Examples:-
 - Project C
 - Student Leadership Class
 Committee
 - P1 Immersion Programme
 - Everyday Responsibilities







Learning Dispositions

| Learning Dispositions | Observable Actions |
|-----------------------|------------------------------------------------------------------------------------------------------------------------------------------------------|
| Wonder | Participates actively in group and/or class learning activities Asks relevant questions to learn |
| Resilience | a. Stays on task and manages distractions b. Does not give up even when the task is difficult |
| Unity | a. Uses positive languageb. Works well with othersc. Disagrees respectfully |
| Excellence | a. Is prepared for lessonsb. Is receptive to feedbackc. Uses feedback to improve his learning |
| Self Discipline | a. Follows instructions and rules b. Listens and take turns to speak c. Completes and submits homework on time |

4. TRANSITING TO PRIMARY 1

- A smooth transition is made when your child:

 feels safe and comfortable in their new environment.
 is able to manage the daily challenges of school life.
- To prepare our Saints for P1

 Teach them to relate to others
 Help them develop good habits
 Nurture them to have positive learning attitudes
 Create a conducive learning environment at home

TRANSITING TO PRIMARY 1

In school, your child will be equipped with skills to

- Adjust to a larger learning environment
- Interact with more peers and teachers
- Adapt to longer school hours
- Become more independent and responsible

TRANSITING TO PRIMARY 1

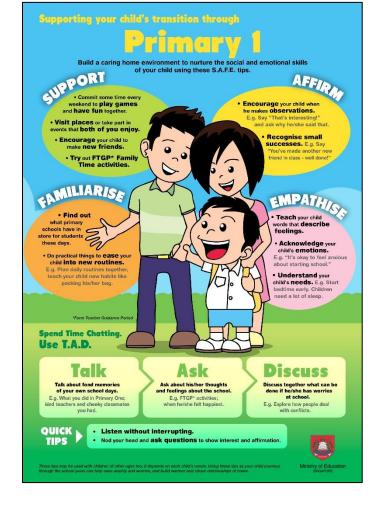
What are the tasks that your child should be able to do independently?

- Personal hygiene eg. going to the toilet, hand washing, tying shoelaces, buttoning their shirt/blouse/uniform
- Looking out for traffic
- Organising school bag
- Counting money and receiving change
- Asking for permission

HOW CAN I SUPPORT MY CHILD DURING THIS TRANSITION?

- <u>Support</u> your child and encourage them to overcome challenges with you
- <u>Affirm</u> your child by recognising small successes and praising their efforts
- Familiarise your child by easing them into new routines and sharing with them your experiences in primary school
- Empathise and acknowledge your child's feelings





RELATING TO OTHERS

Build your child's interpersonal skills by:


- Modelling the use of friendly and polite phrases
 - "Hello! My name is... what is your name?"
 - "May I please ... "
- Providing opportunities for your child to share and take turns during playtime with other children.
- Teaching them coping mechanisms (e.g. deep breaths, quiet corner, stop-think-do) to enable them to manage their emotions.

DEVELOPING GOOD HABITS

Routines help children learn to manage themselves.

Guide your child to do the following independently:

- Keep to a regular bedtime
- Pack their bag
- Make healthy food choices
- Dress themselves
- Buying food at the canteen



WE ARE HERE TO SUPPORT YOU!



Parent Kit



www.moe.gov.sg/parentkit Each Parent Kit issue contains bite-sized actionable tips with supporting resources for parents to help them support their child in their education journey.



SCHOOLBAG

Schoolbag.sg


www.schoolbag.sg

Through articles and multimedia content, Schoolbag provide parents and general public with information and insights related to education, tips for parent involvement and features on school programmes.



5. HOME-SCHOOL PARTNERSHIP

Providing a structured and supportive environment
 P1 & P2 Year Head - Mrs Irene Lim



HOME-SCHOOL PARTNERSHIP



HOME-SCHOOL PARTNERSHIP



The mindful usage of these platforms encourages all parties to work together for our Saints

PARENTS GATEWAY



Parents Gateway & Sch Website as main platforms of communication.

Contact teachers during sch's operating hours (7.30am – 5pm).

Allow 3-7-21 days response time.

Teachers are not obliged to share their mobile numbers.


WHAT YOU CAN DO

- 1. Role modelling
 - Have a realistic perspective of what a school will be like
 - Be positive and demonstrate thanksgiving in all circumstances
- <u>Respect</u> the school as the authority. <u>Trust teachers'</u> professionalism. Together, we work towards common goals of nurturing <u>every</u> child.
- 3. Seek common ground. Respect all school staff and understand our shared responsibilities.

WHAT YOU CAN DO

- 4. Give our Saints the opportunity to be independent and even show leadership
 - Do <u>not</u> bring things for our Saints if they have forgotten to bring them. Let them learn to bear the consequences of their actions.
 - Teach them to listen to instructions and take down notes instead of having teachers to repeat the instructions to you.
- 5. Help our Saints to be problem solvers so that they can be community builders.

MORE INFORMATION CAN BE FOUND IN THE PERSONAL ORGANIZER



ST ANDREW'S HOUSE STUDENT CARE CENTRE [SAHSCC]



Centre Assistant Manager: Mdm Joyce Sum Email: joyce.sum@sah.org.sg

